



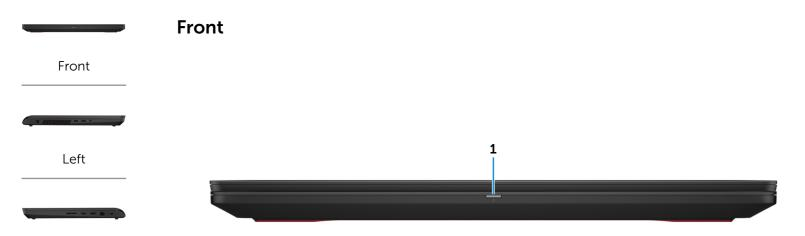
Views

Specifications

Copyright © 2015 Dell Inc. All rights reserved. This product is protected by U.S. and international copyright and intellectual property laws. Dell[™] and the Dell logo are trademarks of Dell Inc. in the United States and/or other jurisdictions. All other marks and names mentioned herein may be trademarks of their respective companies.

2015 - 08 Rev. A00 Regulatory model: P57F | Type: P57F002 Computer model: Inspiron 15-7559





Right



Base



Display

1 Power and battery-status light

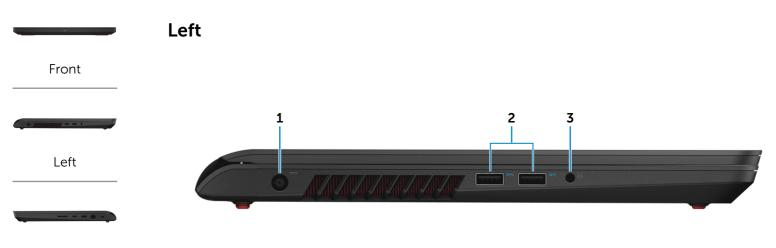
Indicates the power state and battery state of the computer.

Solid white—Power adapter is connected to the computer and the battery is being charged.

Solid yellow-Battery charge is low or critical.

Off—Power adapter is connected to the computer and battery is fully charged or power adapter is not connected to the computer and the battery has sufficient charge.





Right



Base



1 Power-adapter port

Connect a power adapter to provide power to your computer and charge the battery.

2 USB 3.0 ports (2)

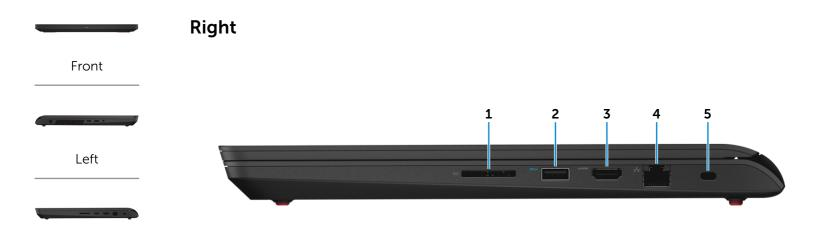
Connect peripherals such as storage devices, printers, and so on. Provides data transfer speeds up to 5 Gbps.

3 Headset port

Connect a headphone, a microphone, or a headphone and microphone combo (headset).







Right



Base



Display

1 Media-card reader

Reads from and writes to media cards.

2 USB 3.0 port with PowerShare

Connect peripherals such as storage devices, printers, and so on. Provides data transfer speeds up to 5 Gbps.

PowerShare allows you to charge your USB devices even when your computer is turned off.

3 HDMI port

Connect a TV or another HDMI-in enabled device. Provides video and audio output.

4 Network port

Connect an Ethernet (RJ45) cable from a router or a broadband modem for network or internet access.

5 Security-cable slot

Connect a security cable to prevent unauthorized movement of your computer.



Base



Right

Front

Left



Base



Display

1 Left-click area

Press to left-click.

2 Touch pad

Move your finger on the touch pad to move the mouse pointer. Tap to left-click and tap with two fingers to right-click.

3 Right-click area

Press to right-click.

4 Power button

Press to turn on the computer if it is turned off, in hibernation, or in sleep state.

Press to put the computer in sleep state if it is turned on.

Press and hold for 4 seconds to force shut-down the computer.

The power button light indicates the following:

Solid white-Computer is powered on

Off-Computer is in hibernation or powered off

NOTE: You can customize the power-button behavior in Power Options. For more information, see *Me and My Dell* at www.dell.com/support/manuals.



Front

Left

Right



Base



Display





1 Left microphone

Provides high-quality digital sound input for audio recording, voice calls, and so on.

2 Camera-status light

Turns on when the camera is in use.

3 Camera

Allows you to video chat, capture photos, and record videos.

4 Right microphone

Provides high-quality digital sound input for audio recording, voice calls, and so on.



Dimensions and weight

Height	25.30 mm (1 in)
Width	383 mm (15.08 in)
Depth	265 mm (10.43 in)
Weight (minimum)	2.58 kg (5.68 lb)
	NOTE : The weight of your laptop varies depending on the configuration ordered and the manufacturing variability.





System information

Computer model	Inspiron 15-7559
Processor	6 th Generation Intel Dual Core i5
	6 th Generation Intel Quad Core i7
Chipset	Intel HM170 Express





Memory

Slot	Two SODIMM slots
Туре	Dual-channel DDR3L
Speed	1600 MHz
Configurations supported	4 GB, 8 GB, 12 GB, and 16 GB



Ports and connectors

External:		
Network	One RJ45 port	
USB	Two USB 3.0 portsOne USB 3.0 port with PowerShare	
Audio/video	One HDMI portOne headset port	
Internal:		
Mini-card	One M.2 card slot for Wi-Fi cardOne M.2 card slot for SSD card	



Communications

Ethernet

Wireless

10/100/1000 Mbps Ethernet controller integrated on system board

- Wi-Fi 802.11 ac
- Bluetooth 4.0
- WiDi





Video

Controller:		
Integrated	Intel HD Graphics 530	
Discrete	NVIDIA GeForce GTX 960M	
Memory:		
Integrated	Shared system memory	
Discrete	4 GB GDDR5	





Audio

Controller	Realtek ALC3246 with Waves MaxxAudio
Speakers	Two
Subwoofer	One
Speaker output:	
Average	2 W
Peak	2.5 W
Microphone	Digital array-microphones
Volume controls	Media-control shortcut keys





Storage

Interface	SATA 6 Gbps
Hard drive	One 2.5-inch drive
Solid state drive	One M.2 drive



Media-card reader

Туре

Cards supported

One 2-in-1 slot

- SD Card
- MultiMedia Card (MMC)





Display

Туре	 15.6-inch HD non-touch screen 15.6-inch FHD non-touch screen 15.6-inch UHD touch screen 		
Dimensions:			
Height	193.75 mm (7.62 in)		
Width	344.45 mm (13.56 in)		
Diagonal	396.24 mm (15.60 in)		
Resolution (maximum):	HD non-touch screen	FHD non-touch screen	UHD touch screen
	1366 x 768	1920 x 1080	3840 x 2160
Pixel pitch	0.252 mm	0.17925 mm	0.0897 mm
Refresh rate	60 Hz		
Operating angle	0 degrees (closed) to 135 degrees		
Controls	Brightness can be controlled using shortcut keys		





Keyboard

Туре	 Standard keyboard Backlit keyboard — optional
Shortcut keys	Some keys on your keyboard have two symbols on them. These keys can be used to type alternate characters or to perform secondary functions. To type the alternate character, press Shift and the desired key. To perform secondary functions, press Fn and the desired key.
	NOTE : You can change the behavior of the shortcut keys by pressing Fn+Esc or by changing Function Key Behavior in System Setup.

List of shortcut keys.





Shortcut keys

F1 ◀×	Mute audio	Fn + PrtScr	Turn off/on wireless
F2 ◀	Decrease volume	Fn + B	Pause/Break
(F3 ◄)))	Increase volume	Fn + H	Toggle between battery-status light/ hard-drive activity light
F4 ⊮◀	Play previous track/chapter	Fn + Insert	Sleep
F5 ►II	Play/Pause	Fn + S	Toggle Scroll lock
F6	Play next track/chapter	Fn + Esc	Toggle Fn-key lock
F8	Switch to external display		
F9 p	Search		
F10	Toggle keyboard backlight		
(F11 	Decrease brightness		
F12	Increase brightness		



Camera

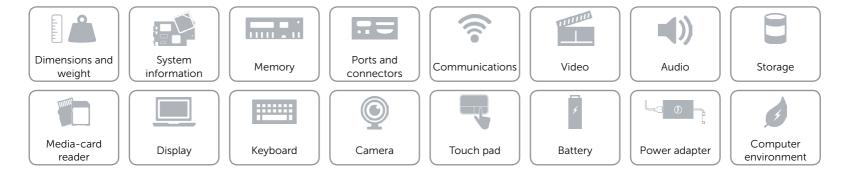
Resolution:	
Still image	0.92 megapixel
Video	1280 x 720 (HD) at 30 fps (maximum)
Diagonal viewing angle	74 degrees





Touch pad

Resolution:	
Horizontal	800 dpi
Vertical	800 dpi
Dimensions:	
Width	105 mm (4.13 in)
Height	80 mm (3.14 in)





Battery

Туре	6-cell "smart" lithium ion (74 WHr)		
Dimensions:			
Width	177.80 mm (7 in)		
Depth	87.85 mm (3.46 in)		
Height	11.30 mm (0.44 in)		
Weight (maximum)	0.35 kg (0.77 lb)		
Voltage	11.10 VDC		
Charging time when the computer is off (approximate)	4 hours		
Operating time	Varies depending on operating conditions and can significantly reduce under certain power-intensive conditions.		
Life span (approximate)	300 discharge/charge cycles		
Temperature range:			
Operating	0°C to 35°C (32°F to 95°F)		
Storage	-40°C to 65°C (-40°F to 149°F)		
Coin-cell battery	CR-2032		





Power adapter

Туре	130 W
Input voltage	100 VAC-240 VAC
Input frequency	50 Hz-60 Hz
Input current (maximum)	2.50 A
Output current (maximum)	6.70 A
Rated output voltage	19.50 VDC
Temperature range:	
Operating	0°C to 40°C (32°F to 104°F)
Storage	-40°C to 70°C (-40°F to 158°F)



Computer environment

Airborne contaminant level	G1 as defined by ISA-S71.04-1985		
	Operating	Storage	
Temperature range	0°C to 35°C (32°F to 95°F)	–40°C to 65°C (–40°F to 149°F)	
Relative humidity (maximum)	10% to 90% (non-condensing)	0% to 95% (non-condensing)	
Vibration (maximum)*	0.66 GRMS	1.30 GRMS	
Shock (maximum)	110 G [†]	160 G [‡]	
Altitude (maximum)	–15.2 m to 3048 m (–50 ft to 10,000 ft)	–15.2 m to 10,668 m (–50 ft to 35,000 ft)	

* Measured using a random vibration spectrum that simulates user environment.

† Measured using a 2 ms half-sine pulse when the hard drive is in use.

‡ Measured using a 2 ms half-sine pulse when the hard-drive head is in parked position.

