Liebert® NXC from 10 to 60 kVA










Emerson Network Power, a division of Emerson, is a global company that provides a unique combination of industry expertise, technology, and resources to make the future of your business possible.

As a trusted industry leader in smart infrastructure technologies, the company provides innovative data center infrastructure management solutions that bridge the gap between IT and facility management, delivering efficiency and uncompromised availability regardless of capacity demands.



The wide product portfolio and integration capabilities enhanced by complete life cycle services support data centers, communication networks, healthcare and industrial facilities from project launch to performance optimization.

Emerson Network Power's areas of established expertise include solutions and services for AC and DC power, thermal management systems, infrastructure management & monitoring, integrated racks and enclosures, power switching and controls.

With presence in over 150 countries backed by the local service and support of over 3,200 certified professionals, Emerson Network Power is uniquely positioned to provide comprehensive solutions wherever you are located.





Liebert® NXC From 10-60 kVA

Features and Performances

- 0.9 output power factor
- Double conversion efficiency up to 95.5%
- ECO mode efficiency up to 98%
- Input current total harmonic distortion correction (THDi) < 5%
- Battery charger up to 18 A
- Integrated manual bypass
- Integrated input and output breakers/switches
- Integrated parallel load bus and synchronization port (LBS)

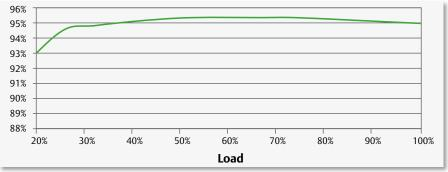
Continuous Reliability

The Liebert® NXC 10 - 60 kVA range offers reliable and flexible secure power in a fully integrated package solution. Its highly efficient transformer-free double conversion technology delivers installation and running cost savings. With a rated output power factor of 0.9, Liebert® NXC is also able to provide 12.5% greater active power than a traditionally rated 0.8 power factor UPS.

Liebert® NXC achieves up to 95.5% efficiency in double conversion mode and up to 98% in ECO mode, thus ensuring effective load protection, while reducing the total cost of ownership (TCO) and

environmental impact.
Liebert® NXC's combination
of performance features,
impressive integrated
autonomy and compact
footprint make it ideal for
guaranteeing clean, continuous
power for a wide range of
applications from IT and
manufacturing to retail and
transport.

Its low THDi (< 5%) and active input power factor correction ensure that the current absorbed from the upstream distribution network is near equal to its nominal output current, hence eliminating the need for oversizing gensets and other equipment.



Liebert® NXC efficiency curve



Flexibility

To ensure superior protection for critical loads, the Liebert® NXC range has been designed to optimize specific rating requirements, thus enhancing flexibility and installation space needs.

Liebert® NXC's flexibility is further enhanced through:

- Single and three phase output configuration
- Integrated parallel and dual bus control
- Common or distributed battery bank
- Multiple internal battery configurations for flexible internal back up time management.

Output Configuration

Liebert® NXC models up to 20 kVA can be configured on-site to deliver three (3/3) or single (3/1) phase output giving it the flexibility to adapt to changes in installation environments.

Full Galvanic Isolation

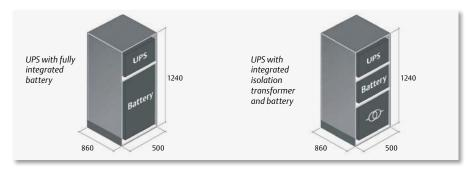
Liebert® NXC offers integrated full galvanic isolation, meaning that an isolation transformer may be housed inside the UPS cabinet. This greatly reduces the system footprint, thus providing space saving advantages. The transformer may be connected to the input or to the output of the UPS, providing:

- Full galvanic isolation for medical and other critical applications
- Installation with two independent input sources (with different neutrals)
- Installation in distribution without neutral.

Integrated Autonomy

Liebert® NXC provides an excellent integrated autonomy which results in back up times of up to one hour. Its spacious internal architecture is able to house up to four battery strings, further optimizing integrated autonomy and delivering the added advantage of virtually eliminating the need for an external battery cabinet. This furthermore reduces installation costs and minimizes the demand on physical space.

In addition, Liebert® NXC's powerful battery charger (up to 18 A) ensures rapid recharge, increasing its ability to manage longer back up times.





In The Field

Trellis™ Platform

Liebert® NXC can be integrated into Emerson Network Power's Trellis™ platform. A real-time infrastructure optimization platform that enables the unified management of data centre IT and facilities infrastructure.

The *Trellis™* platform software can manage capacity, track inventory, plan changes, visualize configurations, analyze and calculate energy usage, and optimize cooling and power equipment as well as enable for virtualization.

The Trellis™ platform monitors the data center, providing a thorough understanding of system dependencies to help IT and facilities organizations keep the data center running at peak performance. This unified and complete solution, delivers the power to see the real situation in your data center, make the right decision and take action with confidence.




Parallel and Dual Bus Ready

Liebert® NXC can be connected with up to four units in parallel. A single unit can be upgraded to parallel operation via easy to modify software settings, allowing the system to be customized for the requested configuration.

The Loop BUS connection used in paralleling the system

delivers ultimate reliability and eliminates the possibility of a single point of failure, ensuring perfect load sharing and fast detection of any variation in the system status.

Furthermore, the output of two single or parallel Liebert® NXC units can be synchronized to deploy a dual bus feed, achieving Tier IV level reliability.



Liebert® NXC - Parallel configuration

Communication



Liebert® NXC features a multi-lingual LCD user interface allowing close control and monitoring of system status and performance. The UPS offers the following communication features:

- Voltage-free contact ports
- USB interface
- Optocoupler based interfaces
- Intellislot for SNMP, Modbus or Relay communication.

These communication capabilities make Liebert® NXC compatible with any building management system.



Liebert® NXC - 10 - 20 kVA



Liebert® NXC - 30 - 60 kVA

Software Connectivity

Liebert MultilinkTM software prevents unexpected server shutdowns and minimizes downtime warning of pending power losses and initiating safe shutdown of operating systems if required.

Liebert Nform™ network communications system enables customers to leverage the distributed monitoring capabilities of network connected equipment, providing centralized management of distributed systems.

Serviceability

The architecture of the Liebert® NXC is designed to optimize installation and simplify service with its easily removable power assembly. This architecture considerably minimizes the time needed for repairs and optimizes serviceability. Liebert® NXC also comes equipped with casters to facilitate ease of movement and relocation.






Connectivity cards



LIFE™ Remote Diagnostic and Preventive Monitoring Service

Emerson Network Power's service program is designed to ensure that your critical power protection system is maintained in an optimum state of readiness at all times.

The **LIFE** remote diagnostic and preventive monitoring service provides early warning of UPS conditions and out of tolerances. This allows effective proactive maintenance, fast incident response and remote trouble shooting, giving customers complete security and peace of mind.



With **LIFE** services you will benefit from:

Uptime Assurance

Constant monitoring of UPS parameters, thus maximizing the system's availability.

First Time Fix Rate

Pro-active monitoring and data measuring ensure that when our customer engineers are dispatched on-site, they arrive prepared for first time resolution.

Proactive Analysis

From **LIFE** service centers, our experts proactively analyze the data and trends of your equipment, to recommend actions to ensure their best performance.

Minimized Total Cost of Ownership of Your Equipment

The continuous monitoring of all relevant parameters in turn maximizes unit performance, reduces on-site maintenance and extends the life of your equipment.

Fast Incident Response

LIFE allows for immediate definition of the best course of action, as a result of the regular communication between your Liebert® NXC system and our LIFE service centers.

Reporting

You will receive a comprehensive report detailing the working order of your equipment and its operational performance.

Liebert® NXC Specifications

Technical Characteristics (3/3 and 3/1	configura	itions)						
Ratings (kVA)		10 kVA	15 kVA	20 kVA	30 kVA	40 kVA	60 kVA	
Input								
Nominal input voltage (V)		380/400/415						
Input voltage range without battery discharge (V)		305V to 477						
Nominal frequency (Hz)		50/60						
Input frequency range (Hz)	40 to 70							
Input power factor (kW/kVA)	0.99							
Current THD at full linear load (THDI%)		<5						
Bypass voltage tolerance (%)		selectable from +20 to -40						
Bypass frequency tolerance (%)		±20 (±10 selectable)						
Battery								
Number battery cells per string	Max: 240; Min: 180			Max: 240; Min: 192				
Voltage temperature compensation (mV/°C	(Cell)		-3.0 (sel	ectable 0 to -5.0 ard	ound 25°C or 20°C o	or inhibit)		
Battery charger max. power (kW)		4.5			6		7.5	
Output								
Nominal output voltage (V)			380/400/415 (three-phase) or 220/230/240 (single-phase)			380/400/415 (three-phase)		
Nominal output frequency (Hz)		50/60						
Nominal active power (kW)		9	13.5	18	27	36	54	
THDv with 100% linear load (%)				2				
Inverter overload capacity		105%	for 60 min; 125% f	nin; 125% for 5 min; 150% for 1 min; >150% for 200ms				
Double conversion efficiency	100%	94.4%	94.5%	94.2%	94.7%	94.4%	95.3%	
	75%	94.0%	94.4%	94.5%	94.8%	94.7%	95.5%	
	50%	93.5%	94.0%	94.4%	94.6%	94.8%	95.2%	
FCO 1 45 -1 10/1	25%	90.5%	92.9%	93.5%	91.7%	93.6%	94%	
ECO mode efficiency (%)				98.	.0%			
Dimensions and weight			500 050 1310			500 050 4500		
Dimensions (W x D x H) mm		500 x 860 x 1240			600 x 850 x 1600			
Weight (excluding battery) kg		115/145			210/245		225/260	
Weight (including 32 batteries) kg		215/245			600/635 615/650			
General								
Noise at 1 m (dBA)		≤56	≤56	≤58	≤56	≤58	≤58	
Protection level IEC (60529)				IP:	20			
General and safety requirements for UPS		EN/IEC/AS 62040-1						
EMC requirements for UPS		EN/IEC/AS 62040-2						
UPS classification according to CEI EN 6240	-3			VFI-S	S-111			

Customer Experience Center

Emerson Network Power's state-of-the-art Customer Experience Center located in Castel Guelfo (Bologna - Italy), enables our customers to experience first-hand a wide variety of data center technologies, supported by constant consultation from R&D and engineering specialists.



Customers visiting the center will be able to witness pre-installation demonstrations, covering the technical performance, interoperability and efficiency of Emerson UPS systems under real field conditions. These processes can be experienced from the facility's control room, where real-time performance measurements and reporting will be available while providing full visibility of the demonstration area. The center can host simultaneous tests at full load of up to 4000 A.

The customer validation area specifically dedicated to UPS consists of four testing stations, each one providing up to 1.2 MVA of capacity. Testing includes individual modules, as well as complete power systems, with the added possibility of the customer's switchgear support systems being connected, thus guaranteeing smooth, rapid installation and commissioning of large power systems. Testing is also customized based on the complexity, size and number of UPS components in the configuration.

Our Customer Experience Center offers three validation experiences:

- Demo carried out on new products to demonstrate UPS performance
- Standard validation test showing UPS standard technical performances in compliance with UPS catalogue and IEC 62040-3 standards
- Customized session tailored to validating customer's specific technical performance needs.

#CustomerExperienceCenter





Ensuring The High Availability Of Mission-Critical Data And Applications.

About Emerson Network Power

Locations

Emerson Network Power, a business of Emerson (NYSE:EMR), is the world's leading provider of critical infrastructure technologies and life cycle services for information and communications technology systems. With an expansive portfolio of intelligent, rapidly deployable hardware and software solutions for power, thermal and infrastructure management, Emerson Network Power enables efficient, highly-available networks. Learn more at

www.EmersonNetworkPower.eu

Emerson Network Power

Global Headquarters 1050 Dearborn Drive P.O. Box 29186 Columbus, OH 43229, USA Tel: +1 614 8880246

Emerson Network Power AC Power EMEA

Via Fornace, 30 40023 Castel Guelfo (BO) Italy Tel: +39 0542 632 111 Fax: +39 0542 632 120

ACpower.Networkpower.Emea@Emerson.com

Emerson Network Power United Kingdom

George Curl Way Southampton SO18 2RY, UK Tel: +44 (0)23 8061 0311

Fax: +44 (0)23 8061 0852

Globe Park Fourth Avenue Marlow Bucks SL7 1YG Tel: +44 1628 403200

Fax: +44 1628 403203 UK.Enquiries@Emerson.com

EmersonNetworkPower.eu

Specifications subject to change without notice.

While every precaution has been taken to ensure accuracy and completeness

herein, Emerson assumes no responsibility, and disclaims all liability, for damages resulting from use of this information or for any errors or omissions.

Follow us on Social Media











Emerson. Consider it Solved, LIFE, Liebert, Trellis, Emerson Network Power and the Emerson Network Power logo are trademarks and service marks of Emerson Electric Co. or one of its affiliated companies © 2015 Emerson Electric Co. All rights reserved.